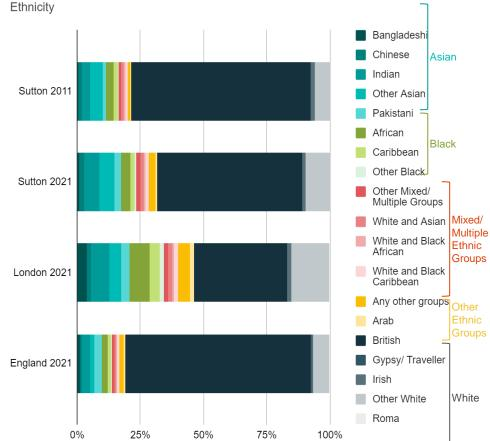
Ethnicity - 2021 Census data



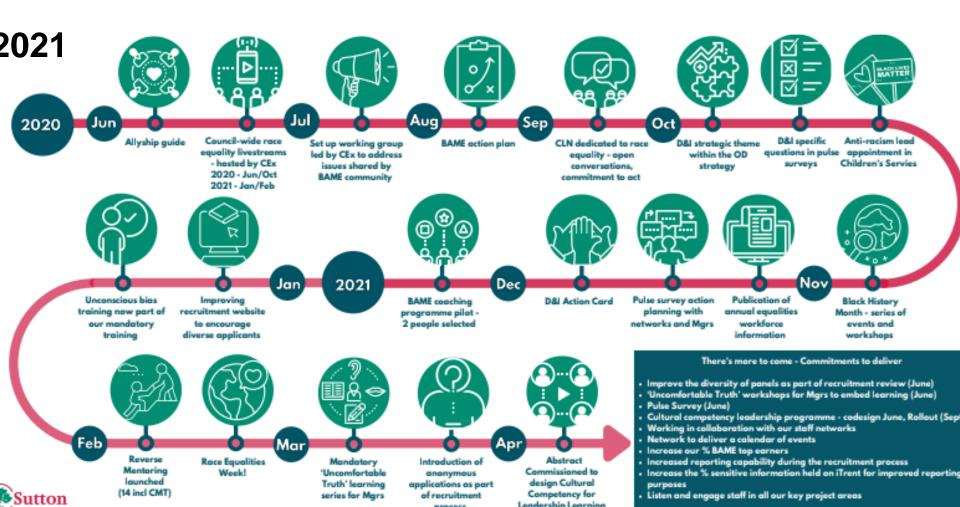
- **Overview:** 43% of Sutton residents are from Asian. Black. Mixed/ Multiple and White non-British ethnic groups, up from 29% in 2011
- In Sutton, the ethnic groups with the biggest populations, excluding White British, are:
 - Indian (6.0%) 1.
 - 2. Pakistani (2.9%)
 - 3. Sri Lankan (2.0%
- There is a considerable stark difference between over and under 50's:
- Younger populations are more likely to be from Asian, Black, Mixed/Multiple and Other backgrounds (bar 20-29 year olds - perhaps suggesting White British young people are less likely to leave the borough for uni etc.).
- Older than 50, the population is significantly more likely to be White British (and this increases with age).
- **Changes:** There has been a reduction in the population who are White British (from 71% in 2011 ro 57% in 2021), this is higher than the London average (-8%)
- The biggest growth in population in Sutton since 2011 has been amongst people from "Any Other Ethnic Group" (297%)
- Conversely, the biggest decline has been in the number of people from Gypsy and Traveller backgrounds (-33%)
- Wards: The percentage of residents from Asian, Black, • Mixed/ Multiple and White non-British ethnic groups varies by ward, from a high of 56% in Sutton Central, to a low of 210/ in Marcastar Dark South



Overview of Sutton Council's workforce race equality programme

Emily Nice, Assistant Director HR and Organisational Development

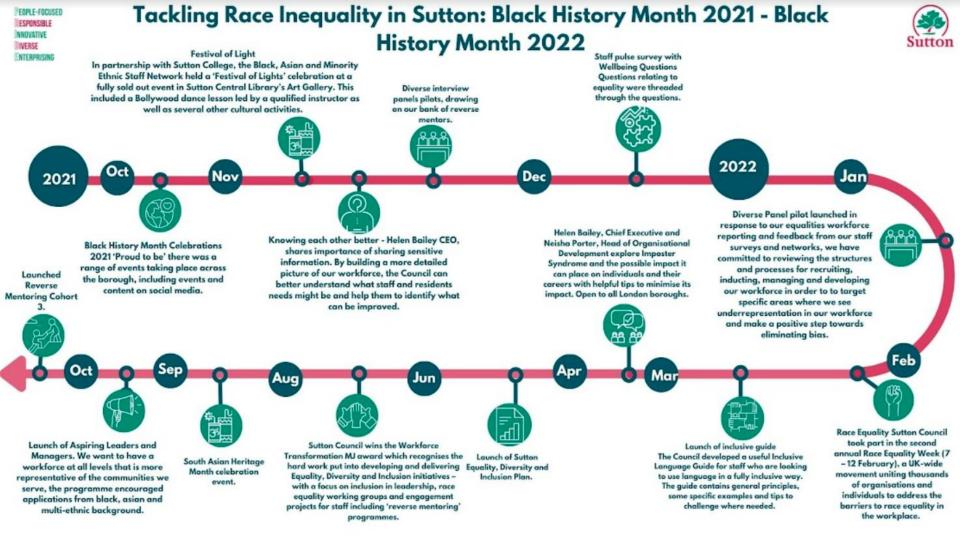




PEOPLE-FOCUSED ESPONSIBLE Tackling Race Inequality in Sutton: Progress June 2021 - January 2022 NNOVATIVE Sutton ENTERPRISING LIVE ш Jul Jun 2021 'Uncomfortable Truth' Working group led by Joint LBS & RBK - Black, Sutton's pulse survey showed **Reverse Mentoring** Livestream with the Chief **CEx to address issues** Asian & Minority Ethnic 89% of our employees believe workshops for Mgrs to cohort 2 launched **Executive - Becoming more** embed learning shared by BAME EDI is a priority - up 3% from + Allies Meeting culturally competent and

IVERSE





Inclusive language guide

- Using language, both verbally and written, that is as inclusive as possible is a key part of creating a welcoming environment for everyone.
- Language is always evolving, varies across cultures and individual perspectives and that people hold different opinions so there isn't a single 'right' answer. Remember that not all communication is verbal, and look at the person that you are speaking to to see if there are physical indicators that might help you, or to gauge how people are reacting to what you are saying.
- Using incorrect or outdated language can continue, contribute to, or cause bias, prejudice and discrimination.
- Sutton Council developed the inclusive language guide to support our staff in feeling confident in the language that they use when talking to and about colleagues and residents and to improve communication. Our staff networks are a valuable resource and they have fed into this guide.
- The most important thing is for us all to consider the impact of our language and be willing to learn and adapt.
- A good starting point is to think: 'How would I feel if someone said this to me?'
- Maya Angelou has worded this best "Do the best you can until you know better. Then when you know better, do better."

